

COVID-19 Monthly Report - February 2021

All data submitted to SHR by 9 February 2021

Number of landlords issued with returns Number of landlords who submitted returns

170	
170	

Annual comparison figures are derived from data provided to us by the landlords in the Annual Return on the Charter and from the Scottish Government's published statistics on homelessness.

Links:

Annual Return on the Charter (ARC)

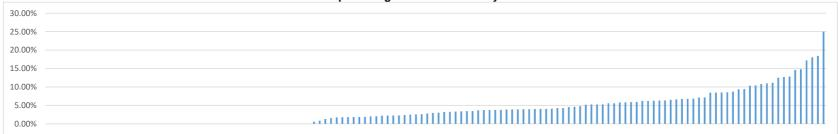
Scottish Government's published statistics on homelessness.

Staff (RSL only)

Total number of staff absent Lowest staff absence (%) Highest staff absence (%) Total % staff absent

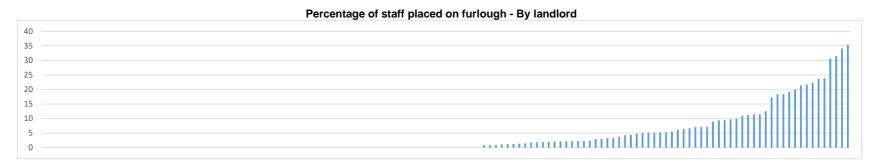
	Change from Previous Month(+/-)
534	-81
0.00%	0.00%
25.00%	0.00%
3.92%	-0.60%





Number of staff placed on furlough Lowest % of staff placed on furlough Highest % of staff placed on furlough % of staff placed on furlough

	Previous Month(+/-)
939	+47
0.00%	0.00%
35.34%	+4.11%
6.89%	+0.33%



Rent Arrears

Total arrears (£)
Lowest landlord arrears (%)
Highest landlord arrears (%)
Total landlord arrears (%)

<u>RSL</u>	Change from Previous Month(+/-)
£63,923,511	£1,336,177
0.21%	+0.08%
12.21%	+0.35%
4.64%	+0.09%

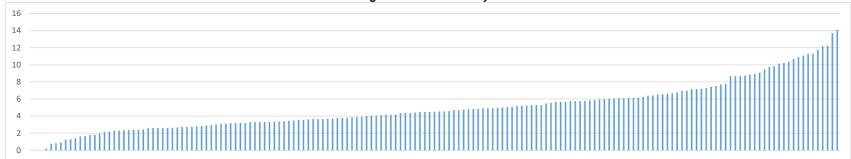
<u>Local</u> Authority	Change from Previous Month(+/-)
£104,271,114	£1,555,824
4.10%	+0.18%
14.08%	-0.64%
8.49%	+0.14%

Combined	Change from Previous Month(+/-)
£168,194,625	£2,892,001
0.21%	+0.08%
14.08%	-0.64%
6.46%	+0.11%
0.21% 14.08%	+0.08%

At end March 2020 £146,832,349

5.81%

Percentage of total arrears - By landlord



Empty Homes

Empty homes
(last day of previous reporting month)
Empty homes
(arose during the reporting month)
Empty homes
(last day of reporting month)

<u>RSL</u>	Change from Previous Month(+/-)
3,755	
1,948	+259
•	•
3,654	-101

<u>Local</u> <u>Authority</u>	Change from Previous Month(+/-)
5,487	
1,855	+116
5,315	-172

Combined	Change from Previous Month(+/-)
9,242	
3,803	+375
8,969	-273
5,500	270

<u>During</u> 2019/20

50,200

Lets

Total number to homeless (SST)
Total number to homeless (short SST)
Total number leased to LA (RSL only)
Number of empty dwellings added to
the pool of stock for use as temporary
accommodation if required (LA only)
Total number of lets to others
Total number of lets, properties leased
to LA and dwellings added to the pool
of stock for temporary accommodation
during the reporting month*

<u>RSL</u>	Change from Previous Month(+/-)
845	+228
11	-1
32	+12

1,351	+300
2,231	+531

<u>Local</u> <u>Authority</u>	Change from Previous Month(+/-)
1,035	+328
13	+5

127	+20

1,116	+416
2,291	+769

	Change from Previous
Combined	Month(+/-)
1,880	+556
24	+4

<u>During</u> 2019/20 19,720

2,467 +716 4,522 +1300

55,321

Change from

Court Actions*

Total number of court actions initiated Properties recovered having obtained decree for non-payment of rent Properties recovered having obtained decree for anti-social behaviour Properties recovered having obtained decree for other reasons

	RSL	Previous Month(+/-)
tiated	64	+4
ained 4		+3
ained	6	+3
ained	0	0

<u>Local</u> <u>Authority</u>	Change from Previous Month(+/-)
6	0
0	0
0	0
0	0

Combined	Change from Previous Month(+/-)
70	+4
4	+3
6	+3
0	0

<u>During</u>
2019/20
10,431
1,759
79

28

^{*}For some landlords the breakdown of lets does not equal the total number of lets - we will work with landlords to further improve the reporting guidance for this information

^{*}Figures first collected in June Return

Notice of Proceedings*

	<u>RSL</u>	Change from Previous Month(+/-)
Rent arrears	391	+27
Anti-social behaviour / criminal activity	20	+2
Other reasons	6	+2

<u>Local</u> Authority	Change from Previous Month(+/-)
484	+149
13	0
1	-3

Combined	Change from Previous Month(+/-)
875	+176
33	+2
7	-1

Homelessness (LA only)

*Figures first collected in June Return

Change from Please note, the totals exclude one local authority who did not submit homelessness figures for February at time of publication. The change from previous month figures have also been removed Previous as these would not be comparable with totals for this month. Month(+/-) 2.670 Total number of homeless applications received in the month 2,720 Total number of households offered and accepted temporary accommodation in the month 477 Total number of households offered and refused temporary accommodation in the month Total number of households not offered temporary accommodation 0 when needed in the month Total number of households in temporary accommodation on the last 11,320 day of the month

290* June to September 2020

14,151 on 30 September 2020

year end to September 2020

35,110

*Number of instances where a household has not been offered temporary accommodation from 1 June 2020 to 30 September 2020. A household can have multiple instances.

Landlords provide us with the information for the dashboard each month, and we amend the data when landlords notify us of corrections. Given this, figures may differ from those previously published.

Monthly Figures 2020-21

Number of Returns	Apr	May	Jun	Jul	Aug	Sep	Oct	Nov	Dec	Jan	Feb
Number of landlords issued with returns	171	171	171	171	171	171	171	171	0	171	170
Number of landlords who submitted returns	171	171	171	171	171	171	171	171	N/A	171	170

Staff (RSL only)	Apr	May	Jun	Jul	Aug	Sep	Oct	Nov	Dec	Jan	Feb
Total number of staff absent	664	479	443	394	451	501	506	618	N/A	614	534
Lowest staff absence (%)	0.00%	0.00%	0.00%	0.00%	0.00%	0.00%	0.00%	0.00%	N/A	0.00%	0.00%
Highest staff absence (%)	30.00%	18.52%	19.75%	21.43%	28.57%	28.57%	27.78%	24.26%	N/A	25.00%	25.00%
Total % staff absent	5.04%	3.64%	3.35%	3.26%	3.40%	3.79%	3.81%	4.53%	N/A	4.52%	3.92%
Number of staff placed on furlough	1.641	1,803	1,597	1,131	765	646	528	359	N/A	891	939
Lowest % of staff placed on furlough	0.00%	0.00%	0.00%	0.00%	0.00%		0.00%	0.00%		0.00%	
Highest % of staff placed on furlough	68.43%	68.43%	51.67%	34.71%				27.78%		31.23%	
% of staff placed on furlough	12.46%	13.70%	12.07%	9.35%				2.63%		6.56%	

Rent Arrears - RSL	Apr	May	Jun	Jul	Aug	Sep	Oct	Nov	Dec	Jan	Feb
Total arrears (£)	£61.50m	£63.47m	£64.1m	£64.33m	£64.83m	£64.18m	£62.23m	£62.16m	N/A	£62.59m	£63.92m
Lowest landlord arrears (%)	0.00%	0.21%	0.24%	0.18%	0.00%	0.00%	0.00%	0.17%	N/A	0.13%	0.21%
Highest landlord arrears (%)	11.28%	10.56%	10.85%	11.04%	11.01%	11.17%	10.53%	10.66%	N/A	11.86%	12.21%
Total landlord arrears (%)	4.51%	4.62%	4.67%	4.72%	4.73%	4.67%	4.53%	4.52%	N/A	4.55%	4.64%

Rent Arrears - Local Authority	Apr	May	Jun	Jul	Aug	Sep	Oct	Nov	Dec	Jan	Feb
Total arrears (£)	£88.49m	£94.72m	£97.78m	£98.59m	£100.2m	£99.28m	£101.77m	£104.68m	N/A	£102.72m	£104.27m
Lowest landlord arrears (%)	2.55%	3.90%	3.58%	3.37%	3.74%	3.94%	4.40%	4.17%	N/A	3.92%	4.10%
Highest landlord arrears (%)	12.05%	12.02%	11.96%	12.91%	13.41%	13.86%	14.61%	14.87%	N/A	14.72%	14.08%
Total landlord arrears (%)	7.21%	7.69%	7.91%	7.99%	8.09%	8.04%	8.24%	8.45%	N/A	8.36%	8.49%
Rent Arrears - Combined	Apr	May	Jun	Jul	Aug	Sep	Oct	Nov	Dec	Jan	Feb
Total arrears (£)	£149.99m	£158.19m	£161.87m	£162.92m	£165.03m	£163.46m	£163.99m	£166.85m	N/A	£165.3m	£168.19m
Total landlord arrears (%)	5.79%	6.07%	6.20%	6.27%	6.32%	6.27%	6.28%	6.38%	N/A	6.35%	6.46%
Empty Homes - RSL	Apr	May	Jun	Jul	Aug	Sep	Oct	Nov	Dec	Jan	Feb
Empty homes (arose during the reporting month)	1,233	975	1,178	1,580	2,206	2,154	2,421	2,356	N/A	1,689	1,948
Empty homes (last day of reporting month)	3,833	4,257	4,667	4,436	4,541	4,194	3,853	3,813	N/A	3,755	3,654
Empty Homes - Local Authorty	Apr	May	Jun	Jul	Aug	Sep	Oct	Nov	Dec	Jan	Feb
Empty homes (arose during the reporting month)	911	931	1,211	1,475	2,097	2,071	2,211	2,502	N/A	1,739	1,855
Empty homes (last day of reporting month)	4,452	4,425	4,752	4,681	4,940	5,140	5,408	5,481	N/A	5,487	5,315
Empty Homes - Combined	Apr	May	Jun	Jul	Aug	Sep	Oct	Nov	Dec	Jan	Feb
Empty homes (arose during the reporting month)	2,144	1,906	2,389	3,055	4,303	4,225	4,632	4,858	N/A	3,428	3,803
Empty homes (last day of reporting month)	8,285	8,682	9,419	9,117	9,481	9,334	9,261	9,294	N/A	9,242	8,969

Lets - RSL	Apr	May	Jun	Jul	Aug	Sep	Oct	Nov	Dec	Jan	Feb
Total number to homeless (SST)	77	137	288	592	708	906	990	887	N/A	617	845
Total number to homeless (short SST)	3	1	14	11	10	16	16	10	N/A	12	11
Total number leased to LA	216	203	163	130	48	25	26	29	N/A	20	32
Total number of lets to others	N/A	N/A	293	1,092		1,667		1,604	N/A	1,051	1,351
Total number of lets and properties leased to LA during the reporting month*	303	422	833	1,823	,	,	,	,		1,700	2,231

^{*}For some landlords the breakdown of lets does not equal the total number of lets – we will work with landlords to further improve the reporting guidance for this information

Lets - Local Authority	Apr	May	Jun	Jul	Aug	Sep	Oct	Nov	Dec	Jan	Feb
Total number to homeless (SST)	308	396	597	737	802	903	960	1,099	N/A	707	1,035
Total number to homeless (short SST)	7	4	3	4	71	12	11	10	N/A	8	13
Number of empty dwellings added to the pool of stock for use as temporary accommodation if required	N/A	N/A	447	174	150	190	173	213	N/A	107	127
Total number of lets to others	N/A	N/A	278	753	907	1,047	980	1,175	N/A	700	1,116
Total number of lets and dwellings added to the pool of stock used as temporary accommodation*	425	576	1,137	1,668	1,930	2,152	2,124	2,497	N/A	1,522	2,291

^{*}For some landlords the breakdown of lets does not equal the total number of lets – we will work with landlords to further improve the reporting guidance for this information

Lets - Combined	Apr	May	Jun	Jul	Aug	Sep	Oct	Nov	Dec	Jan	Feb
Total number to homeless (SST)	385	533	885	1,329	1,510	1,809	1,950	1,986	N/A	1,324	1,880
Total number to homeless (short SST)	10	5	17	15	81	28	27	20	N/A	20	24
Total number of lets to others	N/A	N/A	571	1,845	2,294	2,714	2,690	2,779	N/A	1,751	2,467
Total lets, number of properties leased to LA and properties				·						·	
set aside for use as temporary accommodation during the	728	998	1,970	3,491	4,083	,	4,866	5,027	N/A	3,222	4,522

^{*}For some landlords the breakdown of lets does not equal the total number of lets – we will work with landlords to further improve the reporting guidance for this information

Court Actions - RSL*	Apr	May	Jun	Jul	Aug	Sep	Oct	Nov	Dec	Jan	Feb
Total number of court actions initiated	N/A	N/A	30	82	83	98	61	65	N/A	60	64
The number of properties recovered having obtained											
decree for non-payment of rent	N/A	N/A	0	4	20	11	10	6	N/A	1	4
The number of properties recovered having obtained											
decree for anti-social behaviour	N/A	N/A	0	0	4	2	4	1	N/A	3	6
The number of properties recovered having obtained											
decree for other reasons	N/A	N/A	1	0	2	0	0	2	N/A	0	0

*Figures first collected in June Return

Court Actions - LA*	Apr	May	Jun	Jul	Aug	Sep	Oct	Nov	Dec	Jan	Feb
Total number of court action initiated	N/A	N/A	0	7	2	4	24	12	N/A	6	6
The number of properties recovered having obtained											
decree for non-payment of rent	N/A	N/A	0	0	1	3	1	0	N/A	0	0
The number of properties recovered having obtained											
decree for anti-social behaviour	N/A	N/A	0	0	3	1	1	1	N/A	0	0
The number of properties recovered having obtained											
decree for other reasons	N/A	N/A	0	0	0	0	0	1	N/A	0	0

^{*}Figures first collected in June Return

Court Actions - Combined*	Apr	May	Jun	Jul	Aug	Sep	Oct	Nov	Dec	Jan	Feb
Total number of court action initiated	N/A	N/A	30	89	85	102	85	77	N/A	66	70
	IN/A	IN/A	30	09	65	102	65	11	IN/A	00	70
The number of properties recovered having obtained											
decree for non-payment of rent	N/A	N/A	0	4	21	14	11	6	N/A	1	4
The number of properties recovered having obtained											ı
decree for anti-social behaviour	N/A	N/A	0	0	7	3	5	2	N/A	3	6
The number of properties recovered having obtained				•							
decree for other reasons	N/A	N/A	1	0	2	0	0	3	N/A	0	0

^{*}Figures first collected in June Return

Notice of proceedings - RSL*	Apr	May	Jun	Jul	Aug	Sep	Oct	Nov	Dec	Jan	Feb
Rent arrears	N/A	N/A	142	257	355	498	446	451	N/A	364	391
Anti-social behaviour / criminal activity	N/A	N/A	27	20	23	6	34	21	N/A	18	20
Other reasons	N/A	N/A	6	3	15	1	2	3	N/A	4	6

^{*}Figures first collected in June Return

Notice of proceedings - Local Authority*	Apr	May	Jun	Jul	Aug	Sep	Oct	Nov	Dec	Jan	Feb
Rent arrears	N/A	N/A	104	114	292	303	463	1,063	N/A	335	484
Antisocial behaviour / criminal activity	N/A	N/A	6	12	7	17	15	14	N/A	13	13
Other reasons	N/A	N/A	3	2	5	2	0	0	N/A	4	1

^{*}Figures first collected in June Return

Notice of proceedings - Combined*	Apr	May	Jun	Jul	Aug	Sep	Oct	Nov	Dec	Jan	Feb
Rent arrears	N/A	N/A	246	371	647	801	909	1,514	N/A	699	875
Antisocial behaviour / criminal activity	N/A	N/A	33	32	30	23	49	35	N/A	31	33

										. !		
Other reasons	N/A	N/A	Ω	5	20	2	1 2	2	N/A	Ω	7	
Other reasons	IN/A	11//	9	J	20				11/7	. 0	,	

*Figures first collected in June Return

*the totals for Homelessness in February exclude one local authority who did not submit figures at time of publication.

Homelessness (LA only)	Apr	May	Jun	Jul	Aug	Sep	Oct	Nov	Dec	Jan	Feb*
Total number of homeless applications received in the											
month	2,293	2,550	2,908	3,057	2,991	2,901	2,906	2,727	N/A	2,775	2,670
Total number of households offered and accepted											
temporary accommodation in the month	2,853	2,951	3,268	3,150	3,158	3,141	3,195	3,083	N/A	2,801	2,720
Total number of households offered and refused temporary											
accommodation in the month	401	469	624	517	585	609	616	578	N/A	532	477
Total number of households not offered temporary											
accommodation when needed in the month	8	38	58	71	72	55	48	16	N/A	10	0
Total number of households in temporary accommodation											
on the last day of the month	12,261	13,175	13,917	14,174	14,383	14,229	14,121	13,815	N/A	13,517	11,320

Definitions

Total number of staff (FTE)	Permanent or temporary staff employed by the RSL or by any of its subsidiaries on the last day of the reporting month which carry out duties for the RSL. The number of staff should be reported in terms of full-time equivalents (FTE). For example, if the hours of two people working part-time are added together that might be the same as one full-time job.
Total number absent (FTE)	Number of staff (FTE) not available to work, because of ill-health, care responsibilities, compassionate leave, other reasons (excluding those placed on furlough)
Percentage of staff absent	To calculate the percentage we will divide the total number absent (FTE) by the total number of staff (FTE) and multiply by 100.
Number of staff placed on furlough (FTE)	Number of staff place on furlough in accordance with the UK Government's furlough scheme
Gross rent arrears	Gross rent arrears consists of the value (to the nearest £) of current and former tenant rent arrears as at the end of each month or the closest end of debit period prior to any arrears write-off. Rent paid in advance should not be used to offset the overall value.
Total rent due	Total rent due is the value (to the nearest £) of the total annual charges levied by the landlord in respect of rent and service charges for dwellings.
Gross rent arrears (%)	To calculate the percentage we will divide the total value of gross rent arrears by the total rent due for the year and multiply by 100.
Empty Homes (last day of previous reporting month)	The total number of empty dwellings on the last day of the previous reporting month. An empty home is a property owned by a landlord which has no tenant. We will pre populate this field using the figure submitted in the previous month's return.
Empty homes (arose during the reporting month)	The number of empty dwellings that arose during the reporting month in self-contained lettable stock.
Empty homes (last day of reporting month)	The total number of dwellings in self-contained lettable stock that were empty on the last day of the reporting month.
Number of lets to homeless (SST)	Total number of lets commenced during the reporting month to households assessed as statutory homeless by the local authority and to whom the local authority has a duty to provide permanent housing (not the cumulative total since April).
Number of lets to homeless (short SST)	Total number of lets commenced during the reporting month to households assessed as statutory homeless by the local authority and to whom the local authority has a duty to provide permanent housing (not the cumulative total since April).
Number leased to relevant local authority	The number of properties leased during the reporting month to the local authority, including those for use as temporary accommodation for people who are homeless. Include only those properties that were first leased to the local authority during the reporting month (not the cumulative total since April).

Number of empty	LAs normally identify a pool of dwellings which they set aside and use to provide temporary accommodation if required. These are different from	
dwellings added to	dwellings which are generally empty and will be let in due course. In this section local authorities should record the number of empty dwellings they have	
the pool of stock for	purposely identified and set aside during the reporting month for use as temporary accommodation if required (not the cumulative total since April).	
use as temporary		
accommodation if	Do not include any properties leased to the local authority by RSLs for use as temporary accommodation.	
required		
Total lets	Takal number of new tenensing someon and during the user entire months	
Total lets	Total number of new tenancies commenced during the reporting month. Recovery of Possession (Eviction)	
Court actions	•	
initiated and	Section 16 of the Housing (Scotland) Act 2001 as amended by Section 153 of the Housing (Scotland) Act 2010, sets out the grounds on which a court can	
properties recovered	issue an order to terminate a SST and gives the landlord the right to recover possession of the property. Where landlords seek possession on the grounds	
in the reporting	of non-payment of rent, they must confirm to the court that they have met the pre-action requirements, as set out in the Housing (Scotland) Act 2010.	
month	Court actions initiated	
Notice of	Notice of proceedings (NOP)	
proceedings issued	As defined by Section 14 of the Housing (Scotland) Act 2001 as amended by Section 155 of the Housing (Scotland) Act 2010, a NOP is a legal document	
during the reporting	issued at the first stage in the legal process for a landlord to evict a tenant.	
month	issued at the first stage in the legal process for a familiora to evict a terialit.	
monen	Total number of homelessness applications taken by the local authority under the homeless persons legislation in the reporting month.	
Number of homeless	total name of the increase applications taken by the food data only and the nomeness persons registation in the reporting month.	
applications received		
in the month		
in the month		
Number of	This part of the return corresponds with the Scottish Government's HL3 return (the monitoring of households placed in temporary accommodation as part	<u>Link</u>
Number of	This part of the return corresponds with the Scottish Government's HL3 return (the monitoring of households placed in temporary accommodation as part	
households offered	of local authorities' duties under the homeless persons' legislation). The Scottish Government's "guidance on how to complete the HL3 return" definitions	
and refused	should be applied when supplying this information. Local authorities should provide the relevant information monthly.	Links
temporary		<u>Link</u>
accommodation* in		
the month		
Number of	This part of the return corresponds with the Scottish Government's HL3 return (the monitoring of households placed in temporary accommodation as part	Ĩ
households not	of local authorities' duties under the homeless persons' legislation). The Scottish Government's "guidance on how to complete the HL3 return" definitions	
offered temporary	should be applied when supplying this information. Local authorities should provide the relevant information monthly.	Links
accommodation*		<u>Link</u>
when needed in the		
month		
Total number of	This part of the return corresponds with the Scottish Government's HL2 return (the monitoring of households placed in temporary accommodation as part	
households in	of local authorities' duties under the homeless persons' legislation). The Scottish Government's "guidance on how to complete the HL2 return" definitions	
temporary	should be applied when supplying this information. Local authorities should provide the relevant information monthly.	Liele
accommodation on		<u>Link</u>
the last day of the		
month*		

^{*} households placed in temporary accommodation as part of local authorities' duties under the homeless persons' legislation