

COVID-19 Monthly Report - January 2021

All data submitted to SHR by 9 February 2021

Number of landlords issued with returns Number of landlords who submitted returns

171	
171	

Annual comparison figures are derived from data provided to us by the landlords in the Annual Return on the Charter and from the Scottish Government's published statistics on homelessness. Links:

Annual Return on the Charter (ARC) Scottish Government's published statistics on homelessness.

Staff (RSL only)

		Change from Previous Return(+/-)
Total number of staff absent	614	-3
Lowest staff absence (%)	0.00%	0.00%
Highest staff absence (%)	25.00%	+0.74%
Total % staff absent	4.52%	-0.01%

Total percentage of staff absent - By landlord

30.00%	
25.00%	
20.00%	
15.00%	
10.00%	
5.00%	
0.00%	

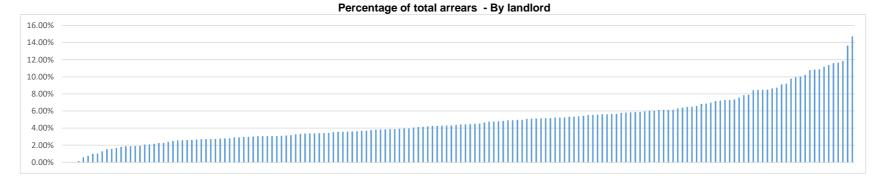
		Change from Previous
		Return(+/-)
Number of staff placed on furlough	891	+533
Lowest % of staff placed on furlough	0.00%	0.00%
Highest % of staff placed on furlough	31.23%	+3.45%
% of staff placed on furlough	6.56%	+3.92%

Percentage of staff placed on furlough - By landlord

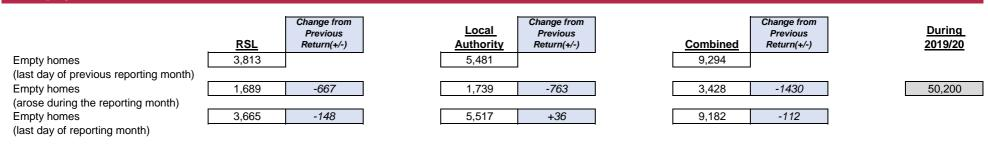


Rent Arrears

	<u>RSL</u>	Change from Previous Return(+/-)	Local Authority	Change from Previous Return(+/-)	<u>Combined</u>	Change from Previous Return(+/-)
Total arrears (£)	£62,587,334	£424,933	£102,715,290	-£1,968,295	£165,302,624	-£1,543,363
Lowest landlord arrears (%)	0.13%	-0.04%	3.92%	-0.25%	0.13%	-0.04%
Highest landlord arrears (%)	11.86%	+1.20%	14.72%	-0.15%	14.72%	-0.15%
Total landlord arrears (%)	4.55%	+0.03%	8.36%	-0.09%	6.35%	-0.03%



Empty Homes



Lets

	RSL
Total number to homeless (SST)	617
Total number to homeless (short SST)	12
Total number leased to LA (RSL only)	20
Number of empty dwellings added to	
the pool of stock for use as temporary	
accommodation if required (LA only)	
Total number of lets to others	1,051
Total number of lets, properties leased	1,700
to LA and dwellings added to the pool	
of stock for temporary accommodation	

<u>RSL</u>	Change from Previous Return(+/-)
617	-270
12	+2
20	-9

TZ.	
-9	
-553	

<u>Local</u> <u>Authority</u>	Change from Previous Return(+/-)
706	-393
8	-2
107	-106

700	-475
1,521	-976

Change from Previous
Return(+/-)
-663
0

<u>During</u>
<u>2019/20</u>
19,720

1,751	-1028
3,221	-1806

55,321

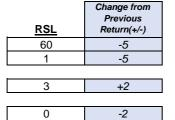
*For some landlords the breakdown of lets does not equal the total number of lets - we will work with landlords to further improve the reporting guidance for this information

-830

Court Actions*

during the reporting month*

Total number of court actions initiated
Properties recovered having obtained
decree for non-payment of rent
Properties recovered having obtained
decree for anti-social behaviour
Properties recovered having obtained
decree for other reasons



<u>Local</u> Authority	Change from Previous Return(+/-)
6	-6
0	0
0	-1
0	-1

<u>Combined</u>	Change from Previous Return(+/-)		<u>During</u> 2019/20
66	-11		10,431
1	-5		1,759
			_
3	+1		79
		-	
0	-3		28

*Figures first collected in June Return

Notice of Proceedings*

	<u>RSL</u>	Change from Previous Return(+/-)	<u>Local</u> Authority	Change from Previous Return(+/-)		<u>Combined</u>	Change from Previous Return(+/-)
Rent arrears	364	-87	335	-728		699	-815
Anti-social behaviour / criminal activity	18	-3	13	-1		31	-4
Other reasons	4	+1	4	+4		8	+5
*Figures first collected in June Return					-		

Homelessness (LA only)

Please note, the totals exclude one local authority who did not submit homele January at time of publication. The change from previous return figures have also these would not be comparable with to	o been removed as	Change from Previous Return(+/-)
Total number of homeless applications received in the month	2,724	
Total number of households offered and accepted temporary	2,655	
accommodation in the month		
Total number of households offered and refused temporary	527	
accommodation in the month		
Total number of households not offered temporary accommodation	0	
when needed in the month		
Total number of households in temporary accommodation on the last	11,361	
day of the month		

*Number of instances where a household has not been offered temporary accommodation from 1 January 2020 to 31 March 2020. A household can have multiple instances.

Landlords provide us with the information for the dashboard each month, and we amend the data when landlords notify us of corrections. Given this, figures may differ from those previously published.

Monthly Figures 2020-21

Number of Returns	Apr	Мау	Jun	Jul	Aug	Sep	Oct	Nov	Dec	Jan
Number of landlords issued with returns	171	171	171	171	171	171	171	171	0	171
Number of landlords who submitted returns	171	171	171	171	171	171	171	171	N/A	171

Staff (RSL only)	Apr	Мау	Jun	Jul	Aug	Sep	Oct	Nov	Dec	Jan
Total number of staff absent	664	479	443	394	451	501	506	618	N/A	614
Lowest staff absence (%)	0.00%	0.00%	0.00%	0.00%	0.00%	0.00%	0.00%	0.00%	N/A	0.00%
Highest staff absence (%)	30.00%	18.52%	19.75%	21.43%	28.57%	28.57%	27.78%	24.26%	N/A	25.00%
Total % staff absent	5.04%	3.64%	3.35%	3.26%	3.40%	3.79%	3.81%	4.53%	N/A	4.52%
Number of staff placed on furlough	1,641	1,803	1,597	1,131	765	646	528	359	N/A	891
Lowest % of staff placed on furlough	0.00%	0.00%	0.00%	0.00%	0.00%	0.00%	0.00%	0.00%	N/A	0.00%
Highest % of staff placed on furlough	68.43%	68.43%	51.67%	34.71%	34.14%	28.57%	27.78%	27.78%	N/A	31.23%
% of staff placed on furlough	12.46%	13.70%	12.07%	9.35%	5.78%	4.89%	3.98%	2.63%	N/A	6.56%

Rent Arrears - RSL	Apr	Мау	Jun	Jul	Aug	Sep	Oct	Nov	Dec	Jan
Total arrears (£)	£61.50m	£63.47m	£64.1m	£64.33m	£64.83m	£64.18m	£62.23m	£62.16m	N/A	£62.59m
Lowest landlord arrears (%)	0.00%	0.21%	0.24%	0.18%	0.00%	0.00%	0.00%	0.17%	N/A	0.13%
Highest landlord arrears (%)	11.28%	10.56%	10.85%	11.04%	11.01%	11.17%	10.53%	10.66%	N/A	11.86%
Total landlord arrears (%)	4.51%		4.67%		4.73%	4.67%				4.55%

Rent Arrears - Local Authority	Apr	Мау	Jun	Jul	Aug	Sep	Oct	Nov	Dec	Jan
Total arrears (£)	£88.49m	£94.72m	£97.78m	£98.59m	£100.2m	£99.28m	£101.77m	£104.68m	N/A	£102.72m
Lowest landlord arrears (%)	2.55%	3.90%	3.58%	3.37%	3.74%	3.94%	4.40%	4.17%	N/A	3.92%
Highest landlord arrears (%)	12.05%	12.02%	11.96%	12.91%	13.41%	13.86%	14.61%	14.87%	N/A	14.72%
Total landlord arrears (%)	7.21%	7.69%	7.91%	7.99%	8.09%	8.04%	8.24%	8.45%	N/A	8.36%

Rent Arrears - Combined	Apr	Мау	Jun	Jul	Aug	Sep	Oct	Nov	Dec	Jan
Total arrears (£)	£149.99m	£158.19m	£161.87m	£162.92m	£165.03m	£163.46m	£163.99m	£166.85m	N/A	£165.3m
Total landlord arrears (%)	5.79%	6.07%	6.20%	6.27%	6.32%	6.27%	6.28%	6.38%	N/A	6.35%

Empty Homes - RSL	Apr	Мау	Jun	Jul	Aug	Sep	Oct	Nov	Dec	Jan
Empty homes (arose during the reporting month)	1,233	975	1,178	1,580	2,206	2,154	2,421	2,356	N/A	1,689
Empty homes (last day of reporting month)	3,833	4,257	4,667	4,436	4,541	4,194	3,853	3,813	N/A	3,665

Empty Homes - Local Authorty	Apr	Мау	Jun	Jul	Aug	Sep	Oct	Nov	Dec	Jan
Empty homes (arose during the reporting month)	911	931	1,211	1,475	2,097	2,071	2,211	2,502	N/A	1,739
Empty homes (last day of reporting month)	4,452	4,425	4,752	4,681	4,940	5,140	5,408	5,481	N/A	5,517

Empty Homes - Combined	Apr	Мау	Jun	Jul	Aug	Sep	Oct	Nov	Dec	Jan
Empty homes (arose during the reporting month)	2,144	1,906	2,389	3,055	4,303	4,225	4,632	4,858	N/A	3,428
Empty homes (last day of reporting month)	8,285	8,682	9,419	9,117	9,481	9,334	9,261	9,294	N/A	9,182

Apr	Мау	Jun	Jul	Aug	Sep	Oct	Nov	Dec	Jan
77	137	288	592	708	906	990	887	N/A	617
3	1	14	11	10	16	16	10	N/A	12
216	203	163	130	48	25	26	29	N/A	20
N/A	N/A	293	1.092	1.387	1.667	1.710	1.604	N/A	1,051
	422	833		,	,	2,742	,		1,700
	77 3 216 N/A	77 137 3 1 216 203 N/A N/A	77 137 288 3 1 14 216 203 163 N/A N/A 293	77 137 288 592 3 1 14 11 216 203 163 130 N/A N/A 293 1,092	77 137 288 592 708 3 1 14 11 10 216 203 163 130 48 N/A N/A 293 1,092 1,387	77 137 288 592 708 906 3 1 14 11 10 16 216 203 163 130 48 25 N/A N/A 293 1,092 1,387 1,667	77 137 288 592 708 906 990 3 1 14 11 10 16 16 216 203 163 130 48 25 26 N/A N/A 293 1,092 1,387 1,667 1,710	77 137 288 592 708 906 990 887 3 1 14 11 10 16 16 10 216 203 163 130 48 25 26 29 N/A N/A 293 1,092 1,387 1,667 1,710 1,604	77 137 288 592 708 906 990 887 N/A 3 1 14 11 10 16 16 10 N/A 216 203 163 130 48 25 26 29 N/A N/A N/A 293 1,092 1,387 1,667 1,710 1,604 N/A

*For some landlords the breakdown of lets does not equal the total number of lets – we will work with landlords to further improve the reporting guidance for this information

Lets - Local Authority	Apr	May	Jun	Jul	Aug	Sep	Oct	Nov	Dec	Jan
Total number to homeless (SST)	308	396	597	737	802	903	960	1,099	N/A	706
	500	550	557	101	002	303	300	1,055	11/7	700
Total number to homeless (short SST)	7	4	3	4	71	12	11	10	N/A	8
Number of empty dwellings added to the pool of stock for										
use as temporary accommodation if required	N/A	N/A	447	174	150	190	173	213	N/A	107
Total number of lets to others	N/A	N/A	278	753	907	1.045	980	1.175	N/A	700
Total number of lets and dwellings added to the pool of						,			· · · ·	
stock used as temporary accommodation*	425	576	1,137	1,668	1,930	2,150	2,124	2,497	N/A	1,521

*For some landlords the breakdown of lets does not equal the total number of lets - we will work with landlords to further improve the reporting guidance for this information

Lets - Combined	Apr	Мау	Jun	Jul	Aug	Sep	Oct	Nov	Dec	Jan
Total number to homeless (SST)	385	533	885	1,329	1,510	1,809	1,950	1,986	N/A	1,323
Total number to homeless (short SST)	10	5	17	15	81	28	27	20	N/A	20
Total number of lets to others	N/A	N/A	571	1,845	2,294	2,712	2,690	2,779	N/A	1,751
Total lets, number of properties leased to LA and properties										
set aside for use as temporary accommodation during the	728	998	1,970	3,491	4,083	4,764	4,866	5,027	N/A	3,221

*For some landlords the breakdown of lets does not equal the total number of lets – we will work with landlords to further improve the reporting guidance for this information

Court Actions - RSL*	Apr	Мау	Jun	Jul	Aug	Sep	Oct	Nov	Dec	Jan
Total number of court actions initiated	N/A	N/A	30	82	83	98	61	65	N/A	60
The number of properties recovered having obtained									· · · · ·	
decree for non-payment of rent	N/A	N/A	0	4	20	11	10	6	N/A	1
The number of properties recovered having obtained										
decree for anti-social behaviour	N/A	N/A	0	0	4	2	4	1	N/A	3
The number of properties recovered having obtained										
decree for other reasons	N/A	N/A	1	0	2	0	0	2	N/A	0

*Figures first collected in June Return

Court Actions - LA*	Apr	Мау	Jun	Jul	Aug	Sep	Oct	Nov	Dec	Jan
Total number of court action initiated	N/A	N/A	0	7	2	4	24	12	N/A	6
The number of properties recovered having obtained	N/A	N/A	0	0	4	2	4	0	N/A	
decree for non-payment of rent The number of properties recovered having obtained	IN/A	N/A	0	0	1	3	1	0	IN/A	0
decree for anti-social behaviour	N/A	N/A	0	0	3	1	1	1	N/A	0
The number of properties recovered having obtained										
decree for other reasons *Figures first collected in June Return	N/A	N/A	0	0	0	0	0	1	N/A	0

Court Actions - Combined* Jun Jul Oct Apr May Aug Sep Nov Dec Jan Total number of court action initiated N/A N/A 30 89 85 102 85 N/A 66 77 The number of properties recovered having obtained decree for non-payment of rent 21 N/A N/A 0 14 11 6 N/A 4 1 The number of properties recovered having obtained decree for anti-social behaviour N/A N/A 0 0 7 3 5 2 N/A 3 The number of properties recovered having obtained decree for other reasons *Figures first collected in June Return N/A 0 N/A N/A 0 1 0 2 3 0

Notice of proceedings - RSL*	Apr	Мау	Jun	Jul	Aug	Sep	Oct	Nov	Dec	Jan
Rent arrears	N/A	N/A	142	257	355	498	446	451	N/A	364
Anti-social behaviour / criminal activity	N/A	N/A	27	20	23	6	34	21	N/A	18
Other reasons	N/A	N/A	6	3	15	1	2	3	N/A	4

*Figures first collected in June Return

Notice of proceedings - Local Authority*	Apr	Мау	Jun	Jul	Aug	Sep	Oct	Nov	Dec	Jan
Rent arrears	N/A	N/A	104	114	292	303	463	1,063	N/A	335
Antisocial behaviour / criminal activity	N/A	N/A	6	12	7	17	15	14	N/A	13
Other reasons	N/A	N/A	3	2	5	2	0	0	N/A	4

*Figures first collected in June Return

Notice of proceedings - Combined*	Apr	Мау	Jun	Jul	Aug	Sep	Oct	Nov	Dec	Jan
Rent arrears	N/A	N/A	246	371	647	801	909	1,514	N/A	699
Antisocial behaviour / criminal activity	N/A	N/A	33	32	30	23	49	35	N/A	31

								ľ		1 1
Other reasons	N/A	N/A	9	5	20	3	2	3	N/A	8

*Figures first collected in June Return

Homelessness (LA only)	Apr	Мау	Jun	Jul	Aug	Sep	Oct	Nov	Dec	Jan
Total number of homeless applications received in the										
month	2,293	2,550	2,908	3,057	2,991	2,901	2,906	2,727	N/A	2,724
Total number of households offered and accepted										
temporary accommodation in the month	2,853	2,951	3,268	3,150	3,158	3,141	3,195	3,083	N/A	2,655
Total number of households offered and refused temporary										
accommodation in the month	401	469	624	517	585	609	616	578	N/A	527
Total number of households not offered temporary										
accommodation when needed in the month	8	38	58	71	72	55	48	16	N/A	0
Total number of households in temporary accommodation										
on the last day of the month	12,261	13,175	13,917	14,174	14,383	14,229	14,121	13,815	N/A	11,361

Definitions

Total number of staff (FTE)	Permanent or temporary staff employed by the RSL or by any of its subsidiaries on the last day of the reporting month which carry out duties for the RSL. The number of staff should be reported in terms of full-time equivalents (FTE). For example, if the hours of two people working part-time are added together that might be the same as one full-time job.
Total number absent (FTE)	Number of staff (FTE) not available to work, because of ill-health, care responsibilities, compassionate leave, other reasons (excluding those placed on furlough)
Percentage of staff absent	To calculate the percentage we will divide the total number absent (FTE) by the total number of staff (FTE) and multiply by 100.
Number of staff placed on furlough (FTE)	Number of staff place on furlough in accordance with the UK Government's furlough scheme
Gross rent arrears	Gross rent arrears consists of the value (to the nearest £) of current and former tenant rent arrears as at the end of each month or the closest end of debit period prior to any arrears write-off. Rent paid in advance should not be used to offset the overall value.
Total rent due	Total rent due is the value (to the nearest £) of the total annual charges levied by the landlord in respect of rent and service charges for dwellings.
Gross rent arrears (%)	To calculate the percentage we will divide the total value of gross rent arrears by the total rent due for the year and multiply by 100.
Empty Homes (last day of previous reporting month)	The total number of empty dwellings on the last day of the previous reporting month. An empty home is a property owned by a landlord which has no tenant. We will pre populate this field using the figure submitted in the previous month's return.
Empty homes (arose during the reporting month)	The number of empty dwellings that arose during the reporting month in self-contained lettable stock.
Empty homes (last day of reporting month)	The total number of dwellings in self-contained lettable stock that were empty on the last day of the reporting month.
Number of lets to homeless (SST)	Total number of lets commenced during the reporting month to households assessed as statutory homeless by the local authority and to whom the local authority has a duty to provide permanent housing (not the cumulative total since April).
Number of lets to homeless (short SST)	Total number of lets commenced during the reporting month to households assessed as statutory homeless by the local authority and to whom the local authority has a duty to provide permanent housing (not the cumulative total since April).
Number leased to relevant local authority	The number of properties leased during the reporting month to the local authority, including those for use as temporary accommodation for people who are homeless. Include only those properties that were first leased to the local authority during the reporting month (not the cumulative total since April).

Number of empty dwellings added to the pool of stock for	LAs normally identify a pool of dwellings which they set aside and use to provide temporary accommodation if required. These are different from dwellings which are generally empty and will be let in due course. In this section local authorities should record the number of empty dwellings they have purposely identified and set aside during the reporting month for use as temporary accommodation if required (not the cumulative total since April).	
use as temporary accommodation if required	Do not include any properties leased to the local authority by RSLs for use as temporary accommodation.	
Total lets	Total number of new tenancies commenced during the reporting month.	
Court actions initiated and properties recovered in the reporting month	Recovery of Possession (Eviction) Section 16 of the Housing (Scotland) Act 2001 as amended by Section 153 of the Housing (Scotland) Act 2010, sets out the grounds on which a court can issue an order to terminate a SST and gives the landlord the right to recover possession of the property. Where landlords seek possession on the grounds of non-payment of rent, they must confirm to the court that they have met the pre-action requirements, as set out in the Housing (Scotland) Act 2010. Court actions initiated	
Notice of proceedings issued during the reporting month	Notice of proceedings (NOP) As defined by Section 14 of the Housing (Scotland) Act 2001 as amended by Section 155 of the Housing (Scotland) Act 2010, a NOP is a legal document issued at the first stage in the legal process for a landlord to evict a tenant.	
Number of homeless applications received in the month	Total number of homelessness applications taken by the local authority under the homeless persons legislation in the reporting month.	
Number of	This part of the return corresponds with the Scottish Government's HL3 return (the monitoring of households placed in temporary accommodation as part	Link
Number of households offered and refused temporary accommodation* in the month	This part of the return corresponds with the Scottish Government's HL3 return (the monitoring of households placed in temporary accommodation as part of local authorities' duties under the homeless persons' legislation). The Scottish Government's "guidance on how to complete the HL3 return" definitions should be applied when supplying this information. Local authorities should provide the relevant information monthly.	Link
Number of households not offered temporary accommodation* when needed in the month	This part of the return corresponds with the Scottish Government's HL3 return (the monitoring of households placed in temporary accommodation as part of local authorities' duties under the homeless persons' legislation). The Scottish Government's "guidance on how to complete the HL3 return" definitions should be applied when supplying this information. Local authorities should provide the relevant information monthly.	<u>Link</u>
Total number of households in temporary accommodation on the last day of the month*	This part of the return corresponds with the Scottish Government's HL2 return (the monitoring of households placed in temporary accommodation as part of local authorities' duties under the homeless persons' legislation). The Scottish Government's "guidance on how to complete the HL2 return" definitions should be applied when supplying this information. Local authorities should provide the relevant information monthly.	<u>Link</u>

* households placed in temporary accommodation as part of local authorities' duties under the homeless persons' legislation